

DEPT OF CORRECTIONAL SERVICES

Population and Demographics

	Average I	Daily Populat	ion (ADP), by F	acility	
		Operational	% Operational	Design	% Design
Facility	ADP	Capacity	Capacity	Capacity	Capacity
CCC-L	590	575	102.62%	460	128.27%
CCC-O	178	113	157.55%	90	197.81%
NCCW	285	344	82.92%	275	103.73%
NCYF	64	95	67.87%	76	84.84%
NSP	1,332	1,023	130.22%	818	162.85%
OCC	768	495	155.09%	396	193.87%
RTC	1,051	625	168.12%	500	210.15%
TSCI	1,062	1,200	88.50%	960	110.63%
WEC	192	125	153.95%	100	192.43%
Total	5,523	4,595	120.19%	3,675	150.3%

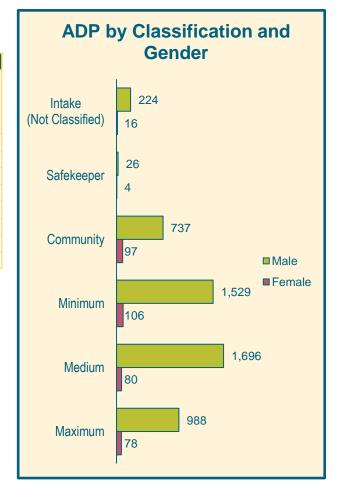
^{*}ADP totals are rounded to the nearest integer

Average Age
38.20 Years

County Ja	il ADP
County	ADP
Buffalo	6
Dawson	0
Lincoln	34
Phelps	14
Platte	3
Scotts Bluff	1
Total	57

ADP by Gender				
Gender	# Inmates			
Female	380			
Male	5,200			
Total	5,580			

ADP by	Race/Ethnicity		
Race/Ethnicity	Percentage of the Population		
White	49.41%		
Black	28.37%		
Hispanic/Latino	15.36%		
American/Alaskan Native	4.91%		
Asian	0.77%		
Hawaiian/Pacific Islander	0.09%		
Other	1.05%		
Data unavailable	0.04%		

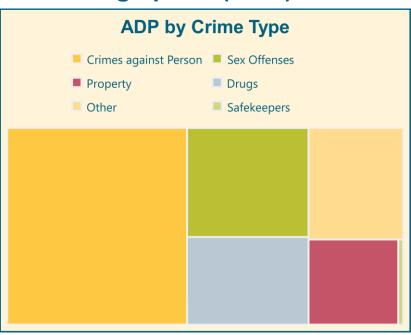




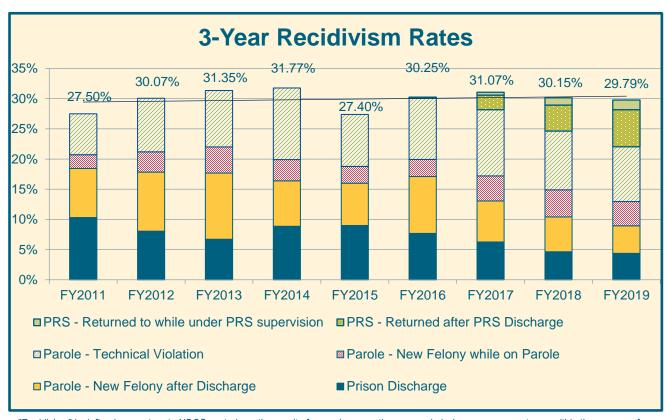
NDCS Quarterly Population Summary July - September 2022

Population and Demographics (cont.)

Category ADP Homicide 579 10.38% Sex Offenses 1082 19.39% Assault 1300 23.30% Robbery 326 5.84% Weapons 643 11.53% Restraint 20 0.36% Arson 19 0.35%
Sex Offenses 1082 19.39% Assault 1300 23.30% Robbery 326 5.84% Weapons 643 11.53% Restraint 20 0.36%
Assault 1300 23.30% Robbery 326 5.84% Weapons 643 11.53% Restraint 20 0.36%
Robbery 326 5.84% Weapons 643 11.53% Restraint 20 0.36%
Weapons 643 11.53% Restraint 20 0.36%
Restraint 20 0.36%
Arson 19 0.35%
Drugs 758 13.59%
Burglary 184 3.29%
Theft 234 4.19%
Motor Vehicle 231 4.149
Fraud 38 0.69%
Morals 21 0.38%
Other 114 2.04%
Safekeepers 30 0.54%
Total 5,580 1009



^{*}MSO totals are rounded to the nearest integer

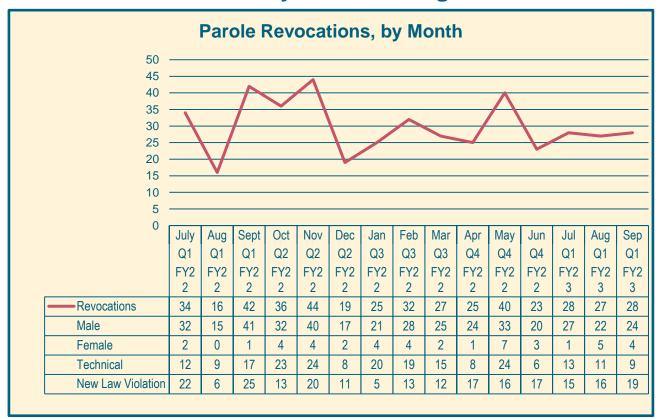


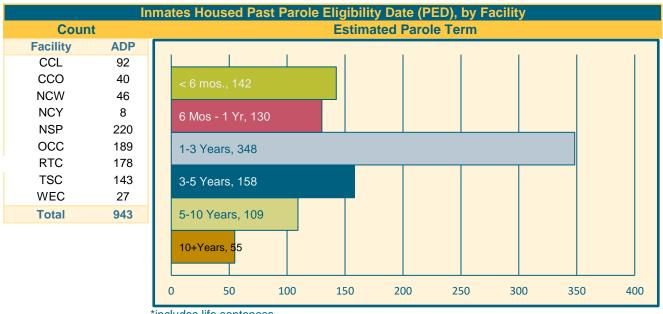
"Recidivism" is defined as a return to NDCS custody as the result of a parole revocation or an admission on a new sentence within three years of a person's release from prison.



NDCS Quarterly Population Summary July - September 2022

Reentry and Discharge



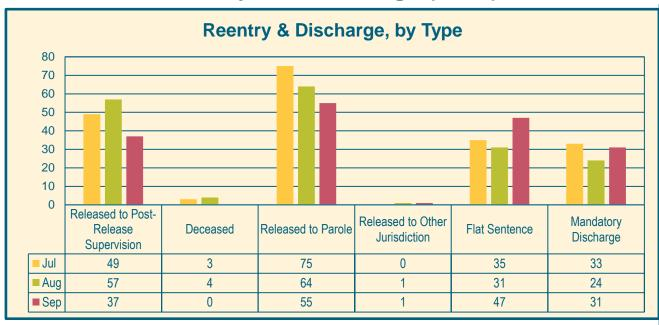


*includes life sentences

"Parole Eligibility Date" (PED) is the date at which it is possible to release a person into the community under parole supervision. "Estimated Parole Term" refers to the length of time people who are housed past their PED could be expected to spend in the community under supervision if released immediately.



Reentry and Discharge (cont.)



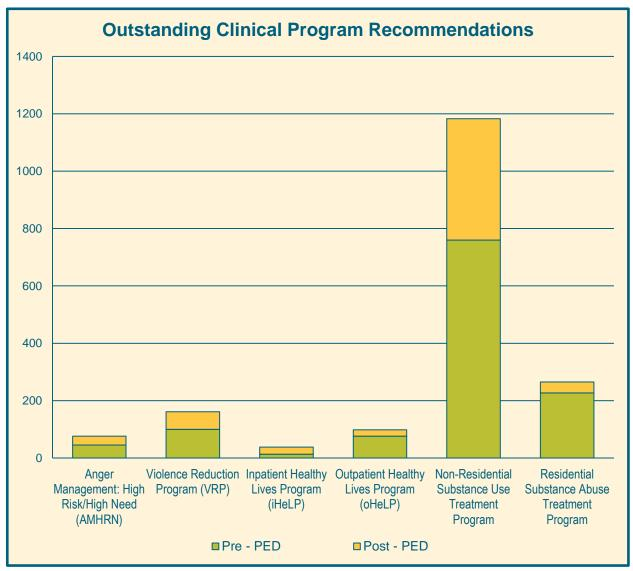
"Post-Release Supervision" occurs after a person discharges from NDCS custody and is a term of community supervision under the Office of Probation Administration. "Flat Sentence" refers to people with the same minimum and maximum sentence lengths, which does not allow for a period of parole during their term of incarceration. "Released to Parole" are individuals released to the supervision of the Division of Parole Supervision (includes individuals paroled to a detainer). "Mandatory Discharge" indicates people who completed their sentence in an NDCS facility and discharged directly into the community.



The graphic above considers all individuals who paroled or discharged during the quarter and identifies whether they were able to transition through Community Corrections Center - Omaha or Community Corrections Center - Lincoln prior to their release.



Programming Information - Outstanding Recommendations



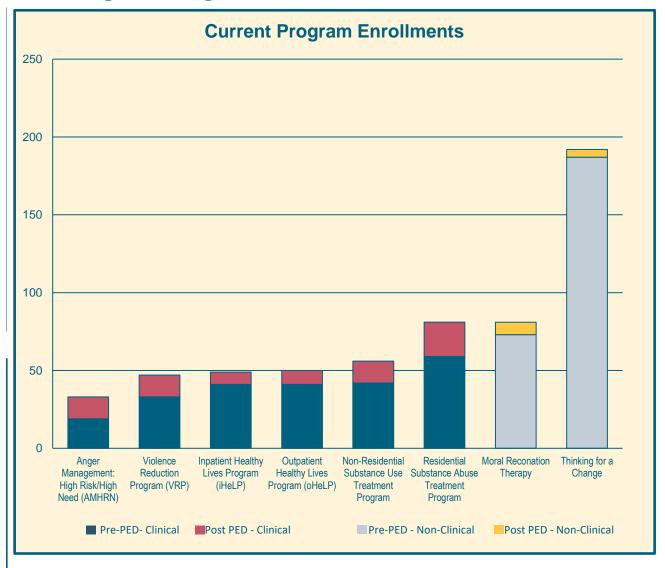
	People Past PED with Outstanding Clinical Program Recommendations Time to Tentative Release Date						
Program	≤ 6 Months	6 Months to 1 Year	1 to 3 Years	3 to 5 Years	5 to 10 Years	10 or More Years*	
AMHRN	5	3	11	7	5	0	
VRP	10	11	13	17	5	5	
iHeLP	3	5	4	5	3	5	
oHeLP	9	3	6	1	2	1	
Non-Res.	68	58	140	67	66	24	
Res.	2	5	9	6	10	6	

^{*}includes individuals serving life sentences



NDCS Quarterly Population Summary July - September 2022

Programming Information - Current Enrollments

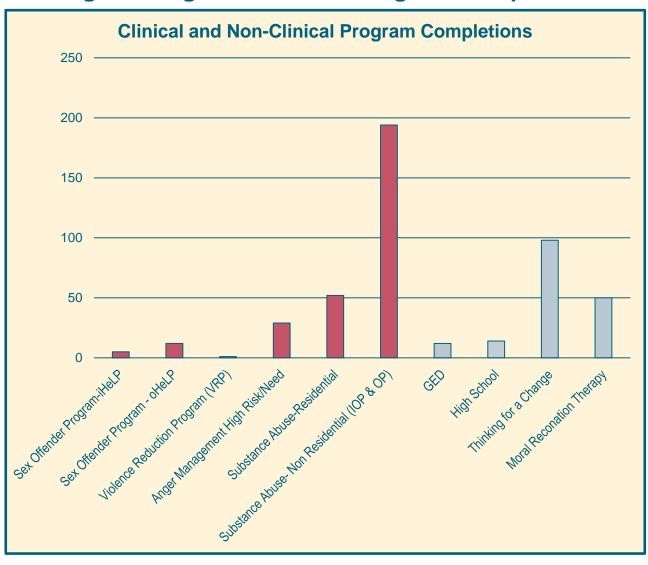


	People Past PED Currently Enrolled in Clinical Programming						
	Time to Tentative Release Date						
Program	≤ 6 Months	6 Months to 1 Year	1 to 3 Years	3 to 5 Years	5 to 10 Years	10 or More Years*	
AMHRN	1	4	6	0	3	0	
VRP	1	4	5	3	1	0	
iHeLP	0	1	2	1	2	2	
oHeLP	0	3	2	1	2	1	
Non-Res.	3	5	3	2	1	0	
Res.	2	5	6	4	3	2	

^{*}includes individuals serving life sentences

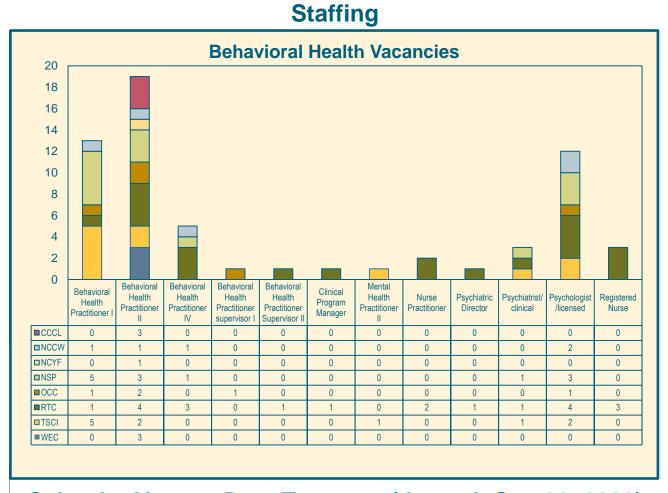


Programming Information - Program Completions





NDCS Quarterly Population Summary July - September 2022



Calendar Year-to-Date Turnover (through Sep 30, 2022)

	T/O YTD	Auth FTE	T/O Rate
Total Turnover Rate for Protective Services:	198.00	1,395.50	14.19%
Total Turnover Rate for Nurses:	7.00	72.50	9.66%
Total Turnover Rate for Education:	1.00	24.50	4.08%
Total Turnover Rate for Other:	94.00	1,038.00	9.06%
Total Projected Annual Turnover Rate for Protective Services:			18.92%
Total Projected Annual Turnover Rate for RN's & LPN's:			12.87%
Total Projected Annual Turnover Rate for Education:			5.44%
Total Projected Annual Turnover Rate Other:			12.07%
Total Agency Turnover Rate:	186.00	2,530.50	11.86%
Total Projected Agency Turnover Rate:			15.81%